


eppendorf



Accelerate Your Research

Spin the smart way with your new Centrifuge 5910 Ri



Designed with Your Challenges in Mind

An effortless operation was the primary goal when developing the new user interface of Centrifuge 5910 Ri. Setting new parameters can now be done in seconds via the favorites function. Up to 99 frequently-used programs are directly accessible on the home screen. Documentation features and the customized reminder function ensure that Centrifuge 5910 Ri will guickly become your new best friend on the bench.



Outstanding user experience

Multipurpose centrifuges are often shared between a multiplicity of users, each of them with different applications and levels of experience. This means changing rotors, buckets or adapters back and forth, resetting parameters and checking settings that might be hidden somewhere deep down in the menu.

With the new Centrifuge 5910 Ri, these struggles finally belong to the past. It has been designed to simplify your daily centrifugation tasks, so that you can focus on what is really important: your results.



Reliable performance and safety

Your samples are valuable, which is why the temperature management system of Centrifuge 5910 Ri goes beyond just cooling – it offers the latest in cooling technology, including rapid pre-cooling and patented Dynamic Compressor Control (DCC) technology to maintain a steady temperature throughout the run. Additional safety features such as automatic rotor recognition, built-in imbalance sensors and a motor-driven lid lock ensure your peace of mind.



Supporting your lab – now and in the future

Multiple users performing a variety of applications in different vessel formats can make centrifugation a challenge. With our unique Universal rotor design concept, constant changing of rotors, buckets, and adapters is a thing of the past for many common applications. A diverse collection of 10 rotor options enable spinning of a wide array of vessels at various speeds, supporting your work now and into the future.

4 Eppendorf Centrifuge 5910 Ri Eppendorf Centrifuge 5910 Ri 5

Enabling You to Focus on What Matters Most -Your Results





See Centrifuge 5910 Ri virtually on your lab bench via the Augumented Reality function in our Eppendorf App!



Download the Eppendorf App here:





Operation Made Easy



10000 rcf 59 29



Favorites function:

Change paramenters like time, termperature and speed in just seconds

Program function:

Quickly access frequently-used protocols for increased efficiency and repeatable results

Large run screen:

Monitor the centrifuge status from across the room in a single glance.



coming soon



See how this works in a video:



See how this works in a video: coming soon

Documentation at Your Fingertips







Run records & event logs

Track user access and digitally document all runs – including parameters such as time, temperature, ramps, and other events

User management

Manage your data and protect your samples with 3 levels of passwordprotected user access

USB export of run records

Easily transport your data in a PDF or CSV file using the front-mounted USB port and import into digital lab software such as eLABJournal (see page 9).

Excellent Versatility – With 10 different rotors

Centrifuge 5910 Ri is our most versatile benchtop centrifuge. With a comprehensive portfolio of fixed-angle and swing-bucket rotors, it was designed to accommodate a particularly broad spectrum of applications.

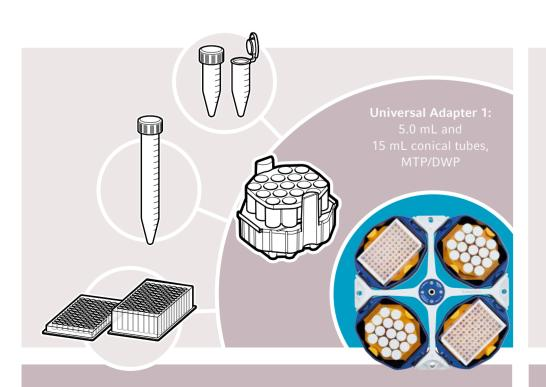
- > High capacity of up to 4 x 1 L per run
- > Speeds of up to 22,132 x g
- > 10 different rotors tailored to your needs
- > Universal rotor accomodates tubes, plates and bottles in just one bucket
- > Three unique Universal adapters accomodate different vessel formats in one adapter - saving time, space and money

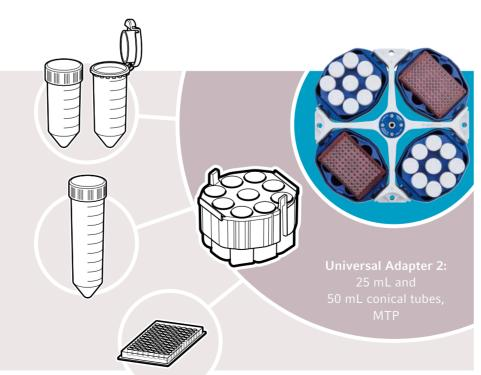


Centrifugation Simplified – With Our Universal Concept

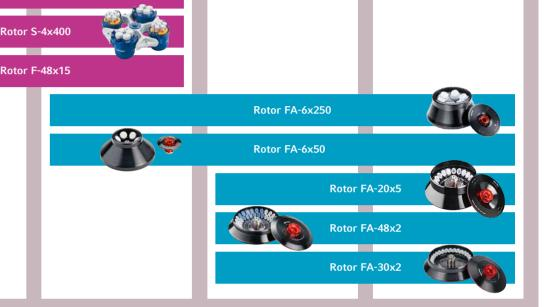
In labs with many different users, a variety of vessels and plates are used, presenting a daily challenge when it comes to centrifugation. To help you with this challenge, we came

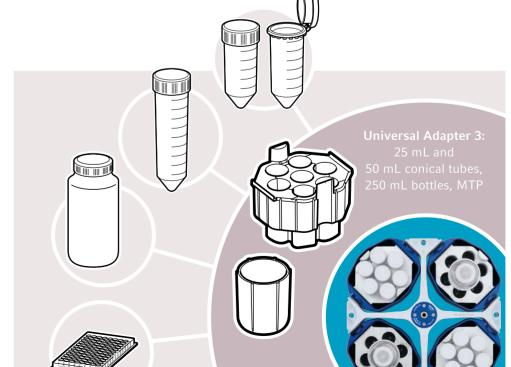
up with our unique Universal adapters: Three innovative adapters accomodate a selection of tubes, plates and bottles:





Rotor Portfolio of Centrifuge 5910 Ri **Medical Research** Cell Biology **Drug Discovery** Genomics / Molecular Biology Rotor S-4xUniversal Rotor S-4x750 Rotor S-4x500





8 Eppendorf Centrifuge 5910 Ri Eppendorf Centrifuge 5910 Ri

Limited Lab Space? Just Roll With It!

The new Eppendorf mobile tables save precious benchtop space and provide the freedom and flexibility to use your Centrifuge 5910 Ri wherever you need it.

The rolling tables are available in two options – low for a convenient under-bench storage of the device or high for an ergonomic working height.



Both options come with heavy duty wheels and brakes, so you can roll them wherever you need them in your lab. To ensure your safety, they are crash-tested according to IEC 61010-2-020, offering the same safety level as stationary lab benches.

Efficient Documentation and Research Data Tracking

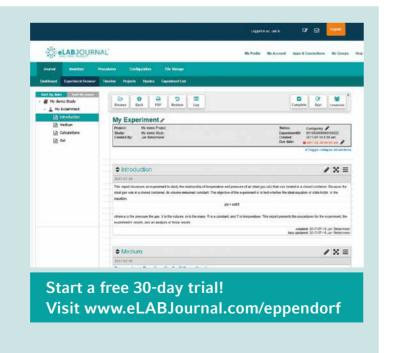


The eLABJournal Electronic Lab Notebook offers an intuitive and flexible solution for documenting, organizing, searching, and archiving collected data.

- > Intuitive user interface for easy handling
- > Upload and link any type of file and link it to your experiment for safe documentation
- > eLABJournal has various free add-ons to provide seamless integration and expand your possibilities
- > Centralize your experimental data to encourage collaboration and ensure compliance with a full audit trail.
- > Supports 21 CFR part 11



For more information, visit: www.eLABJournal.com/eppendorf



Stay Connected - Centrifuge 5910 Ri and VisioNize®



Centrifuge 5910 Ri is a VisioNize-onboard device, that can be connected to our VisioNize Digital Lab Space immediately.

By connecting Eppendorf devices to the VisioNize Digital Lab Space, you can:

- > Remotely monitor device performance
- > Receive notifications if there's an alarm or event
- > Gain access to device information through the device management view

VisioNize helps you to:

- > Manage your lab remotely from anywhere at anytime
- > Increase productivity and avoid lab equipment downtime through customized notifications
- > Easily create device data documentation

The VisioNize product family also includes many other Eppendorf devices:

- > CryoCube® F740hi ULT freezer
- > Innova® S44i biological shaker
- > CellXpert® C170i CO2 incubator
- > Mastercycler® X50 PCR cycler
- > SciVario® twin Fermenter/Bioreactor Control System

www.eppendorf.com/visionize



Premium Services for Your Centrifuges



Centrifuge Service and Extended Warranty Agreements

An annual inspection and maintenance of centrifuges and rotors by an Eppendorf certified service technician is highly recommended to ensure a safe working environment and consistent instrument performance.

Qualification Services

Installation Qualification (IQ) and Operational Qualification (OQ) services make sure that temperature accuracy, rotational speed and operating time meet manufacturer's specifications.





For further information on services from cost-efficient to all-inclusive care packages offered in your area, please visit: www.eppendorf.com/epServices



Ordo	rina	inform	nation
Orue	HIIIQ	1111011	nation

Description	Order no.	
Centrifuge 5910 Ri*1, refrigerated	See QR code below table	
Rotor		
Rotor S-4xUniversal	5895 200 001	
Rotor S-4x750	5895 120 008	
Rotor S-4x500	5895 170 005	
Rotor S-4x400	5895 180 000	
Rotor FA-6x250	5895 175 007	
Rotor FA-6x50	5895 150 004	
Rotor FA-20x5	5895 130 003	
Rotor FA-48x2	5895 135 005	
Rotor FA-30x2	5895 155 006	
Rotor F-48x15		
Adapter		
Universal adapter 1 for 5.0 mL tubes, 15 mL conical tubes, MTP/DWP		
Universal adapter 2 for 25 mL and 50 mL conical tubes, MTP		
Universal adapter 3 for 25 mL and 50 mL conical tubes, 250 mL bottles, MTP		
Accessories		
Mobile table for under bench storage (low design), fits under standard 90 cm lab benches with centrifuge lid closed, for Centrifuge 5804/5804 R, 5810/5810 R, 5910 Ri and 5920 R		
Mobile table for ergonomic loading and unloading (high design), fits in any empty floor space, for Centrifuge 5804/5804 R, 5810/5810 R, 5910 Ri and 5920 R		

*1 For ordering information, please check our local website or contact your local sales representative. www.eppendorf.com/Centrifuge-5910Ri



See a more detailed overview of the adapters: coming soon







Now easier!

Registering your Eppendorf products is now easier with the Eppendorf App and receive exclusive benefits in the future. For each registration you can receive up to 100 epPoints®. Find out more: www.eppendorf.com/product-registration



000 «Диаэм»

Москва ул. Магаданская, д. 7, к. 3 ■ тел./факс: (495) 745-0508 ■ sales@dia-m.ru

Новосибирск пр. Академика Лаврентьева, д. 6/1

тел. (383) 328-0048 nsk@dia-m.ru

Казань ул. Парижской тел.

Коммуны, д. б (843) 210-2080 kazan@dia-m.ru С.-Петербург ул. Профессора Попова, д. 23 тел. (812) 372-6040

spb@dia-m.ru

Ростовна-Дону пер. Семашко, д. 114 тел. (863) 303-5500 rnd@dia-m.ru

Пермь Представитель тел. (342) 202-2239 perm@dia-m.ru

Воронеж Представитель тел. (473) 232-4412 voronezh@dia-m.ru

Армения Представитель тел. (094) 01-0173

armenia@dia-m.ru

www.dia-m.ru

Узбекистан Представитель тел. (90) 354-8569 uz@dia-m.ru