АИА•М



# Introducing Scepter<sup>™</sup> 2.0 Cell Counter



Bringing you precision counting in an easy-to-use, portable format, the Scepter cell counter has revolutionized the way scientists are able to count cells and particles.

The new Scepter 2.0 cell counter marks the launch of the next generation in Scepter technology, highlighted by:

#### Compatibility with More Cell Types

The Scepter cell counter is the only one on the market to accurately count particles smaller than 6 µm in diameter.

#### Increased Cell Concentration Range

The new 40  $\mu$ m sensor can count samples concentrated up to 1,500,000 cells/mL.

### Powerful Software for Complex, Effortless Cell Analysis:

- Compare sample sets side by side using histogram overlay and multiparametric tables
- Save and create gating templates
- Generate reports, graphs and tables

# What people are saying...

"At last, an alternative to lining up for the Coulter counter, and far easier than sweating over fragile hemocytometers."

> AMY A. CAUDY is a Lewis-Sigler Fellow at Princeton University's Lewis-Sigler Institute for Integrative Genomics *The Scientist*, Dec. 2010. Top Ten Innovations of 2010.

"Cell counting is normally a very tedious process and usually only provides minimal information on the cell population. This instrument, which is only slightly larger than an automatic pipette, allows you to count cells in your tissue-culture hood, simplifies the procedure, and provides much useful data, such as the fraction of intact cells."

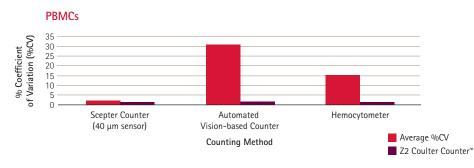
> H. STEVEN WILEY is a lead biologist at the Environmental Molecular Sciences Laboratory at the Pacific Northwest National Laboratory

The Scientist, Dec. 2010. Top Ten Innovations of 2010.

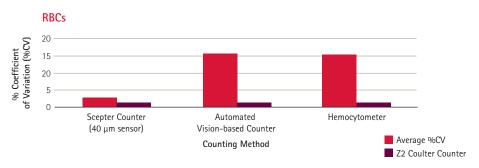
# The Power of Precision

Trust Scepter counting with your most valuable samples to get repeatable and dependable counts. The accuracy of Scepter counting is particularly apparent with smaller cell types. Because the Scepter cell counter measures volume using the Coulter Principle, it can properly discriminate cells from debris and background unlike vision based techniques, which rely on object recognition software and cannot reliably detect small cells.

Count blood cells and other cells with small diameters with the highest precision. For counting peripheral blood mononuclear cells (PBMCs, 7  $\mu$ m diameter) and red blood cells (RBCs, ~5.6  $\mu$ m diameter), Scepter counting is more precise than other counting methods, including other commercially available automated vision-based benchtop cell counters and manual counting.



The Scepter 2.0 cell counter counts PBMCs with greater precision than other counting methods, as reflected by low coefficients of variation. %CVs were calculated using average cell counts of four replicate samples.



The Scepter 2.0 cell counter counts RBCs with greater precision than other counting methods, as reflected by low coefficients of variation. %CVs were calculated using average cell counts of four replicate samples.

# Scepter Sensor Technology

	Measured size (μm)	40 µm	60 µm
NIH 3T3	15		
454 beads			
Algae (various)	7-9		
СНО	14-17		
Cos-7	15		
Epithelia	14-15		
HEK293	11-15		
HeLa	12-14		
HepG2	12		
HT-29	11		
HUH7-			
Hepatoma line			
B Cells	6-11		
Human ES Cells	9-12		
HUVEC	14-15		
Jurkat	13		
K562	22		
Luminex <sup>®</sup> beads	5-6		
MCF7	15-17		
MDCK	13-15		

	Measured size (µm)	40 µm	60 µm
Mouse	5-13		
Embryonic Stem Cell	5-13		
Mesenchymal Stem Cell	15-16		
PBMCs	7-12		
PC12	9-13		
Primary Astrocytes	7		
Primary Neuronal Cell			
Rat Whole Blood	4.6		
Rat Dorsal Root	7		
Ganglion Cells			
Red Blood Cells	5-7		
Rat Neural Stem Cell	11-13		
SF9	13		
SH-SY5Y	12		
Splenocytes	7-9		
U266	12		
U87-Human	12-14		
Glioblastoma cell line			
Yeast- Pichia Pastoris	5		
Yeast- S.cerevisiae	6		

Now compatible with 60  $\mu$ m and 40  $\mu$ m sensors, the Scepter 2.0 Cell Counter can meet even more of your cell and particle counting needs. Use the 60  $\mu$ m sensor for particles between 6 and 36  $\mu$ m. Use the 40  $\mu$ m sensor for particles between 3 and 17  $\mu$ m. The table (left) lists just some of the cell types validated with the Scepter cell counter and the recommended Scepter sensor.

Recommended based on size

Merck Millipore Validated

Customer Validated

# Intuitive New Analysis Software

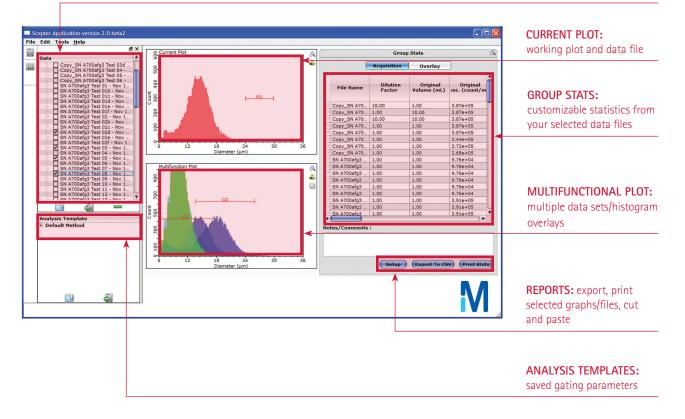
From simple counts to complex volume measurements used to assess cell health parameters, Scepter Software Pro provides an intuitive, intelligent platform to perform high-level cell analysis based on the size measurements captured with the Scepter cell counter. Using the Scepter Software Pro on your computer, you can:

- Compare several samples and data sets side by side using histogram overlay and multiparametric tables
- Save and create gating methods to be used from one experiment to the next
- Create attractive graphical presentations and reports with your data



#### A VIEW OF SCEPTER SOFTWARE PRO

DATA: data files from your Scepter cell counter



### ORDERING INFORMATION

Description	Quantity	Catalog No.
Scepter 2.0 Handheld Automated Cell Counter		
with 40 µm Scepter Sensors (50 Pack)	1	PHCC20040
with 60 µm Scepter Sensors (50 Pack)	1	PHCC20060
Includes:		
Scepter Cell Counter	1	
Downloadable Scepter Software	1	
O-Rings	2	
Scepter Test Beads	1	PHCCBEADS
Scepter USB Cable	1	PHCCCABLE
Scepter Sensors, 60 µm	50	PHCC60050
	500	PHCC60500
Scepter Sensors, 40 µm	50	PHCC40050
	500	PHCC40500
Universal Power Adapter	1	PHCCPOWER
Scepter O-Ring Kit, includes 2 O-rings and 1 filter cover	1	PHCCOCLIP

### CONTACT US

In the U.S. and Canada, call toll-free 1 800-Millipore (1-800-645-5476)

In Europe, please call Customer Service: France: 0825 045 645 Spain: 901 516 645 0ption 1 Germany: 01805 045 645 Italy: 848 845 645 United Kingdom: 0870 900 4645

For other countries across Europe and the world, please visit www.millipore.com/offices.

For Technical Service, please visit www.millipore.com/techservice.

### Are you an existing Scepter user interested in upgrading your device to Scepter 2.0?

It's easy.

# Visit **www.millipore.com/scepterupgrade** to upgrade your Scepter today!



## 000 «Диаэм»

С.-Петербург +7 (812) 372-6040 spb@dia-m.ru

**Казань** +7(843) 210-2080 kazan@dia-m.ru Новосибирск +7(383) 328-0048 nsk@dia-m.ru

Ростов-на-Дону +7 (863) 303-5500 rnd@dia-m.ru Воронеж +7 (473) 232-4412 vrn@dia-m.ru

Екатеринбург +7 (912) 658-7606 ekb@dia-m.ru **Йошкар-Ола** +7 (927) 880-3676 nba@dia-m.ru

Москва

ул. Магаданская, д. 7, к. 3 🔳 тел./факс: (495) 745-0508 🔳 sales@dia-m.ru

Кемерово +7 (923) 158-6753 kemerovo@dia-m.ruu Красноярск +7(923) 303-0152 krsk@dia-m.ru

Армения +7 (094) 01-0173 armenia@dia-m.ru

## www.dia-m.ru

